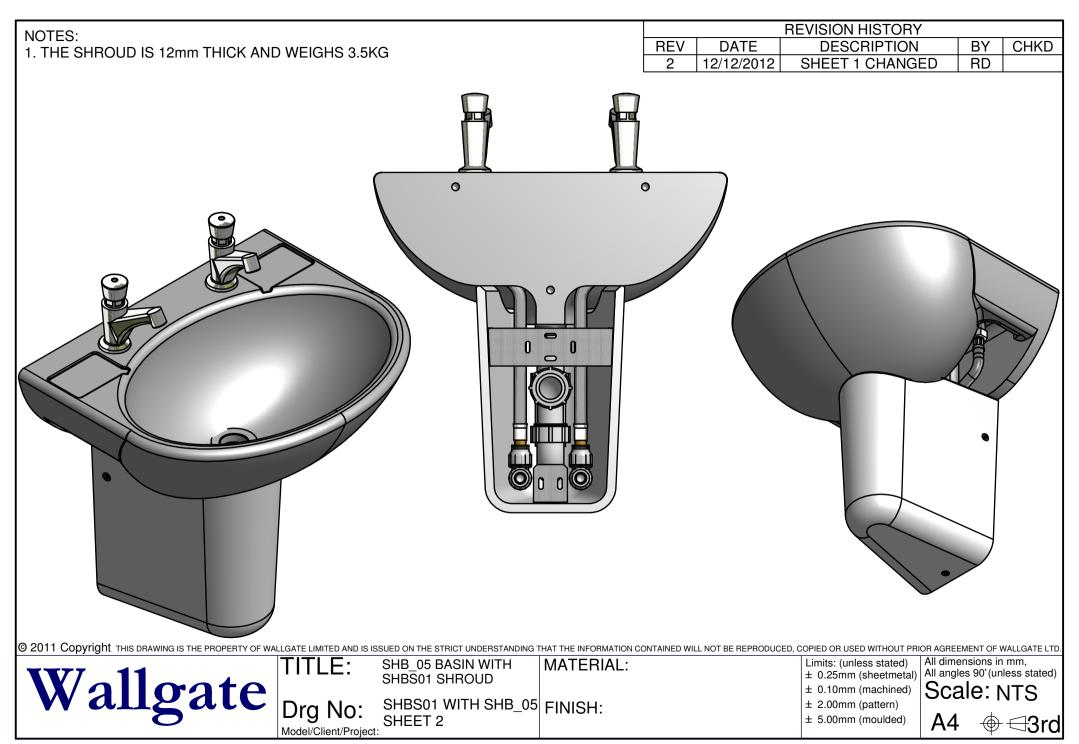
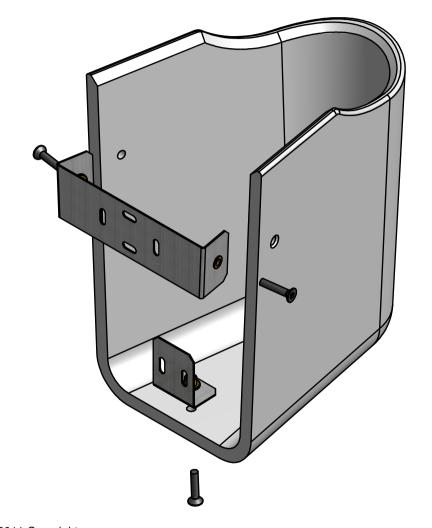
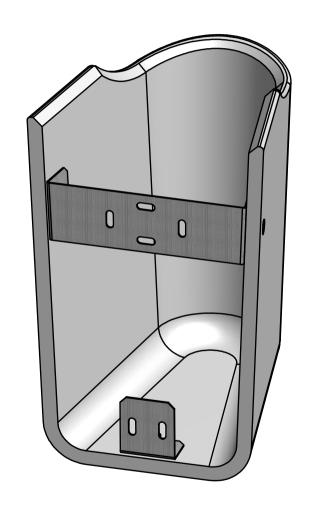
REVISION HISTORY NOTES: BY CHKD REV DATE DESCRIPTION 1. THE BASIN SUITS A 1 1/4" WASTE OUTLET ONLY. IF A LARGER WASTE PIPE IS 12/12/2012 REAR FIXINGS MOVED RD REQUIRED AN ADAPTOR CAN BE USED AFTER THE WASTE TRAP. 2. THE SHROUD PART NUMBER IS SHBS01 TO SUIT AN SHB 05 BASIN. 3. REFER TO DRAWING INS SHBS01 TEMPLATE FOR FURTHER SHROUD INSTALLATION DETAILS. 470 251 380 200 47 A-A 6 - 290 WASTE PIPE INLETS 137 400 WATER FIXING BRACKET M6 CSK FIXING **EACH SIDE WATER PIPES & CONNECTORS ARE NOT SUPPLIED** LOWER FIXING WASTE PIPE-WASTE TRAP **BRACKET** (NOTE 1) **NOT SUPPLIED** 2011 Copyright this drawing is the property of wallgate limited and is issued on the strict understanding that the information contained will not be reproduced, copied or used without prior agreement of wallgate Ltd SHB_05 BASIN WITH SHBS01 SHROUD MATERIAL: Limits: (unless stated) All dimensions in mm. ± 0.25mm (sheetmetal) All angles 90 (unless stated) Wallgate ± 0.10mm (machined) Scale: NTS SHBS01 WITH SHB_05 FINISH: ± 2.00mm (pattern) Drg No: SHBS01 SHEET 1 ± 5.00mm (moulded)



REVISION HISTORY				
REV	DATE	DESCRIPTION	BY	CHKD
2	12/12/2012	SHEET 1 CHANGED	RD	





© 2011 Copyright this drawing is the property of wallgate limited and is issued on the strict understanding that the information contained will not be reproduced, copied or used without prior agreement of wallgate Ltd

Wallgate

SHBS01 SHROUD AND

BRACKETS

Model/Client/Project:

SHBS01 WITH SHB_05 SHEET 3

MATERIAL:

FINISH:

Limits: (unless stated)

± 0.25mm (sheetmetal) All angles 90 (unless stated)

± 0.10mm (machined)

± 2.00mm (pattern) ± 5.00mm (moulded) All dimensions in mm,

Scale: NTS

